

CIN: L36100MH2010PLC292722

Registered & Corporate Office:

1101, Crescereo, G-Block, Opp. MCA Club, Bandra Kurla Complex, Bandra (E), Mimbai - 400 051, India.

T +91 22 6740 6300

F +91 22 6340 6514

E barasil@barasil.com

W www.borosl.com

February 07, 2023

BSE Limited

Phiroze Jeejeebhoy Towers, Dalal Street, Mumbai - 400 001

Scrip Code: 543212

National Stock Exchange of India Limited

Exchange Plaza, C-1, Block - G,

Bandra Kurla Complex,

Bandra (East), Mumbai - 400 051

Symbol: BOROLTD

Dear Sirs,

Sub: Intimation of Analysts / Institutional Investors Conference Call and Investor Presentation

Pursuant to Regulation 30 of the Securities and Exchange Board of India (Listing Obligations and Disclosure Requirements) Regulations, 2015, please note that the Company, as part of its investor engagement activities is planning to have a conference call with the Institutional Investors and Analysts, on Wednesday, February 08, 2023 at 03:00 p.m. (IST), to discuss its performance for the guarter and nine months ended December 31, 2022.

Please find attached the following:

- a) Invitation for the Investors Conference Call; and
- b) Presentation on the performance of the Company for the guarter and nine months ended December 31, 2022.

These are also being uploaded on the Company's website at www.borosil.com.

You are requested to take the same on records.

Thanking you.

For Borosil Limited

Anshu Agarwal Company Secretary & Compliance Officer FCS - 9921

Encl: As above





MONARCH NETWORTH CAPITAL LIMITED

cordially invites you to a

CONFERENCE CALL

with the management of

BOROSIL®

Borosil Ltd

Wednesday, 08th February 2023 at 3.00 pm IST

Agenda: Discussion on 3QFY23 results and outlook of the business

Express Join with Diamond Pass: Click Here

COMPANY MANAGEMENT

Mr. Shreevar Kheruka (Managing Director & CEO)

Mr. Rajesh Kumar Chaudhary (Whole Time Director)

Universal Dial-in Numbers

PRIMARY NUMBER

+91 22 6280 1455

Mr. Anand Sultania (Chief Financial Officer)

Mr. Swadhin Padia (Sr. General Manager-Accounts)

Universal Dial-in Numbers

ALTERNATE NUMBER

+91 22 7115 8828

	Country	International Toll	International Toll Free	
	Hong Kong 852-3018-6877	852-3018-6877	+800-964-448	
International	Singapore	653-1575-746	+800-101-2045	
Numbers	UK 44-203-4785-524 +80-81	+80-810-11573		
	USA	1-323-3868-721	+186-674-62133	

RSVP

Mr. Rahul Dani

M: +91 9870114453

E: Rahul.dani@mnclgroup.com



Borosil Limited

Investor Presentation Q3FY23

BOROSIL®









Safe Harbour Statement

"This investor presentation has been prepared by Borosil Limited ("Borosil" or "Company") on a strictly confidential basis. Certain statements in this presentation may be 'forward looking statements' within the meaning of applicable laws and regulations. These forward looking statements reflect our intentions, plans, expectations, assumptions, and beliefs about future events and are subject to risks, uncertainties and other factors, many of which are outside our control. These forward looking statements involve a number of risks, uncertainties and other factors that could cause actual results to differ materially from those suggested by the forward looking statements. Important developments that could affect the company's operations include change in the industry structure, significant changes in political and economic environment in India and overseas, tax laws, import duties, litigation and labour relations. No representation or warranty, express or implied is made as to, and no reliance should be placed on, the fairness, accuracy, completeness or correctness of such information or opinions contained herein. The information contained in this presentation is only current as of its date. The company will not be in any way responsible for any action taken based on such statements and undertakes no obligation to publicly update these forward looking statements to reflect subsequent events or circumstances. this presentation cannot be copied and disseminated in any manner. No person is authorized to give any information or to make any representation not contained in and not consistent with this presentation and, if given or made, such information or representation must not be relied upon as having been authorized by or on behalf of Borosil. This should not be construed as an offer to sell or the solicitation of an offer to buy any securities or fresh issuance of any securities of the company"



Brand with a 50+ year legacy



Enjoys strong consumer equity in serving-ware, kitchen appliances and storage



National leader in laboratory glassware





To be the most customer-centric company in India



Offer products that perform beautifully



Develop innovative products to meet evolving customer needs



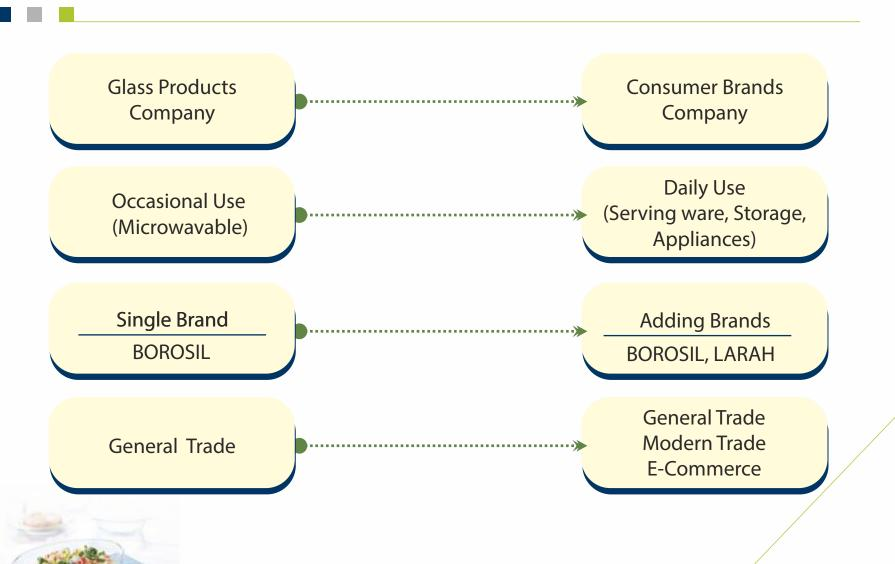
Be a dependable partner that creates value for customers



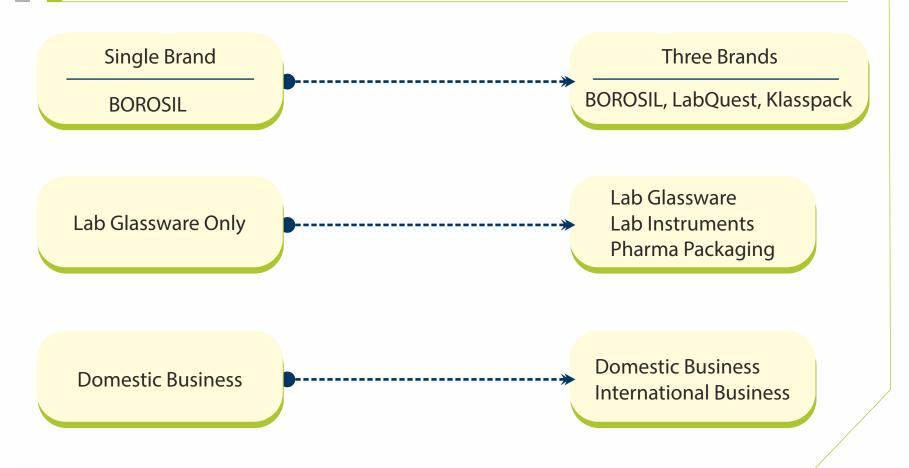
Nurture long-term relationships with all stakeholders



Re-Imagining Consumer Products Division



Re-Imagining Scientific Products Division

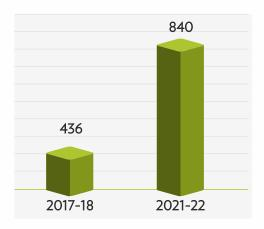




Journey Over Last 5 Years

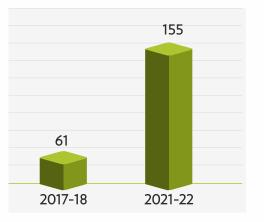
SALES

CAGR: 18%





CAGR : 26%





Financial Overview Q3 FY23 (Consolidated)

			INR Crore
	Q3 FY22	Q3 FY23	Growth %
Net Sales	260.1	280.6	7.9%
EBITDA	46.9	39.1	(16.6)%
EBITDA (Before exceptional items)	46.9	21.3	(54.6)%
EBITDA (%)	18.0%	7.6%	
EBIT (Before exceptional items)	38.2	13.1	(65.6)%
PBT	38.0	30.4	(19.9)%
PAT	25.3	23.2	(8.0)%
Net Cash (Period end)	221.9	71.6	





Financial Overview YTD December FY23 (Consolidated)

			INR Crore
	YTD Dec FY22	YTD Dec FY23	Growth %
Net Sales	619.8	768.3	24.0%
EBITDA	117.3	115.6	(1.5)%
EBITDA (Before exceptional items)	123.8	92.7	(25.1)%
EBITDA (%)	20.0%	12.1%	
EBIT (Before exceptional items)	98.0	68.3	(30.3)%
PBT	90.9	90.2	(0.7)%
PAT	50.6	67.9	34.1%
Net Cash (Period end)	221.9	71.6	





Financial Overview Q3 FY23 Consumerware Division

	INR Crore
Q3 FY22 Q3 FY	Growth %
Net Sales 194.6 207.	2 6.5%
EBITDA 31.0 20.7	1 (35.3)%
EBITDA (Before exceptional items) 31.0 9.8	(68.3)%
EBITDA (%) 15.9% 4.79	%
EBIT (Before exceptional items) 25.1 4.8	(80.8)%
PBT 25.0 14.8	3 (40.9)%



BOROSIL®

Financial Overview YTD December FY23 **Consumerware Division**

			INR Crore
	YTD Dec FY22	YTD Dec FY23	Growth %
Net Sales	435.5	565.3	29.8%
EBITDA	71.3	72.4	1.5%
EBITDA (Before exceptional items)	74.6	59.2	(20.6)%
EBITDA (%)	17.1%	10.5%	
EBIT (Before exceptional items)	57.3	43.4	(24.3)%
PBT	53.8	56.0	4.1%





Category wise sales (Consumerware)

INR Crore

Category	Q 3 FY22	Q 3 FY23	Growth %	YTD Dec FY22	YTD Dec FY23	Growth %
Glassware	45.3	50.2	10.7%	108.8	137.8	26.7%
Non Glassware	79.4	90.1	13.4%	157.5	235.0	49.2%
Opalware	69.9	67.0	(4.2)%	169.3	192.4	13.7%
Total Consumerware	194.6	207.2	6.5%	435.5	565.3	29.8%





Financial Overview Q3FY23 Scientific Division (Consolidated)

			INR Crore
	Q3 FY22	Q3 FY23	Growth %
Net Sales	65.5	73.4	12.1%
EBITDA	9.6	19.9	107.5%
EBITDA (Before exceptional items)	9.6	12.3	28.5%
EBITDA (%)	14.6%	16.8%	
EBIT (Before exceptional items)	6.7	9.1	35.2%
PBT	6.7	16.5	147.7%



BOROSIL®

Financial Overview YTD December FY23 Scientific Division (Consolidated)

			INR Crore
	YTD Dec FY22	YTD Dec FY23	Growth %
Net Sales	184.3	203.0	10.2%
EBITDA	34.4	42.8	24.5%
EBITDA (Before exceptional items)	37.6	33.0	(12.1)%
EBITDA (%)	20.4%	16.3%	
EBIT (Before exceptional items)	29.0	24.5	(15.6)%
PBT	25.5	33.8	32.7%



BOROSIL®

Category wise sales (Scientific)

INR Crore

Category	Q 3 FY22	Q 3 FY23	Growth %	YTD Dec FY22	YTD Dec FY23	Growth %
Laboratory Glassware	38.5	48.5	26.0%	103.7	131.8	27.1%
Lab Instrumentation	4.1	5.6	36.1%	13.3	16.5	24.1%
Pharma Packaging	22.9	19.3	(15.6)%	67.2	54.7	(18.7)%
Total Scientific	65.5	73.4	12.1%	184.3	203.0	10.2%
Total Scientific	65.5	73.4	12.1%	184.3	203.0	10.2%



ROCE (Consolidated)

	INR Crore
	YTD Dec FY 23
Shareholders' Funds	856.52
Less : Intangible Assets (Goodwill)	(67.67)
Tangible Net Worth	788.84
Add: Defferred Tax Liability	18.51
Add: Total Debt	63.68
Capital Employed	871.03
Less: CWIP & Investments	(345.93)
Operating Capital Employed	525.10
PBT (Before Exceptional Items)	67.34
Less: Income from Investments	(0.46)
Add: Finance Cost	0.97
EBIT (Before Investment Income)	67.86
Operational ROCE (Annualized)	17.2%

Note: Capital employed = Tangible Net Worth + Total Debt + Deferred Tax Liability

Rationale for Restructuring



Both businesses already run as separate profit centers with largely differentiated teams



Both businesses have different capital and operating requirements



Different organic and inorganic growth potential and capital raising requirements



Each business has a different investor profile



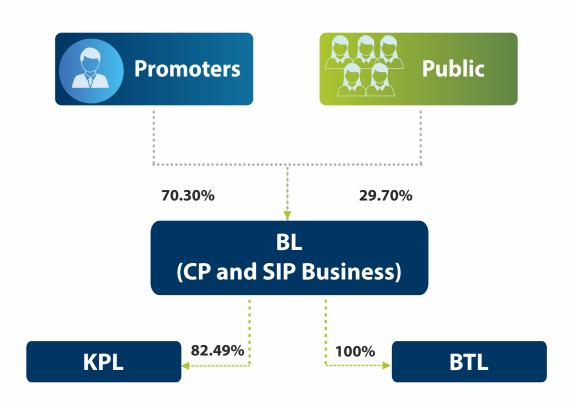
Few functions may remain under common services eg. legal, secretarial, and HR



Restructuring Process

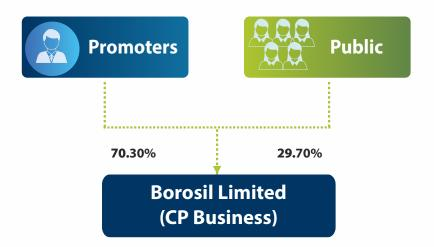
Steps for making effective composite scheme for arrangement Activity	Expected Timeline
Board approval of the companies involved in the Scheme	Completed
Submission of Scheme along with supporting documents to BSE & NSE	Completed
BSE & NSE shall issue a Observation Letter / NOC after incorporating comments of SEBI	Completed
File company applications along with the Scheme to NCLT	Completed
NCLT to pass order for holding / dispensing with the meetings of equity shareholders / creditors of the companies	Completed
Meetings of shareholders / creditors to be held for seeking their approval to the Scheme	February 2023
Companies to send the scheme to be sent to RD, RoC, OL, Income Tax authorities, inviting their objections if any	Completed
Final hearing of petition and approval of NCLT	March 2023
File certified copy of NCLT Order with RoC to make the scheme effective	April 2023
Stock Exchanges to issue listing and trading approval for equity shares of Borosil Scientific Limited	June 2023

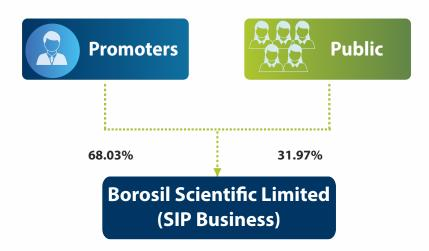
Current Holding Structure



- Borosil Limited ('BL' or 'Demerged Company') (listed on BSE and NSE).
- Klass Pack Limited ('KPL' or Resulting Company / Transferee Company') is a 82.49% subsidiary of BL.
- Borosil Technologies Limited ('BTL' or 'Transferor Company') is a 100% subsidiary of BL.

Resultant Holding Structure






- It is proposed to demerge SIP business of BL into KPL and in consideration KPL will issue equity shares to the shareholders of BL and shall get listed on BSE and NSE.
- The present investment of BL i.e. 82.49% in KPL will be cancelled.
- As a part of the scheme BTL will get merged with KPL.
- KPL will be renamed as Borosil Scientific Limited and will carry on all the scientific and industrial products business. (i.e. its present business + SIP division of BL + BTL business)

BOROSIL®

Consumer Products Division





Borosil Range - Storage, Cooking, and Serving Needs of a Modern Kitchen

Expanding from being synonymous with microwavable glass to storage, serving-ware, and domestic appliances



- Contemporary
- Everyday Use
- Performs Beautifully
- Ally to the progressive homemaker



Market Opportunity - Consumer Products

Category	Market Size - Branded (Crs.)	Market Growth 9
Glass Microwavables	230	10%
Tumblers	520	10%
Storage	700	15% to 20%
Insulated Bottle Range	1100	10%
Opalware	900	15% to 20%
Tea / Coffee	400 (Incl ceramicware)	15%
Domestic Appliances	9000	10%



- Estimated market share of microwavables is 60%
- Tumblers universe consists of Borosilicate glass & Soda Lime glass, Borosil primarily markets Borosilicate Glassess.
- Opportunity to convert from plastic to glass in opalware & storage

Note: Market size, growth & share are internal estimates

Consumer Products Division Growth Theme



Made in India

- Enhance/ build manufacturing capacity for Opal Glass and Borosilicate Glass



New product development



To promote Borosil glassware for daily use



To make glassware affordable for mass consumers

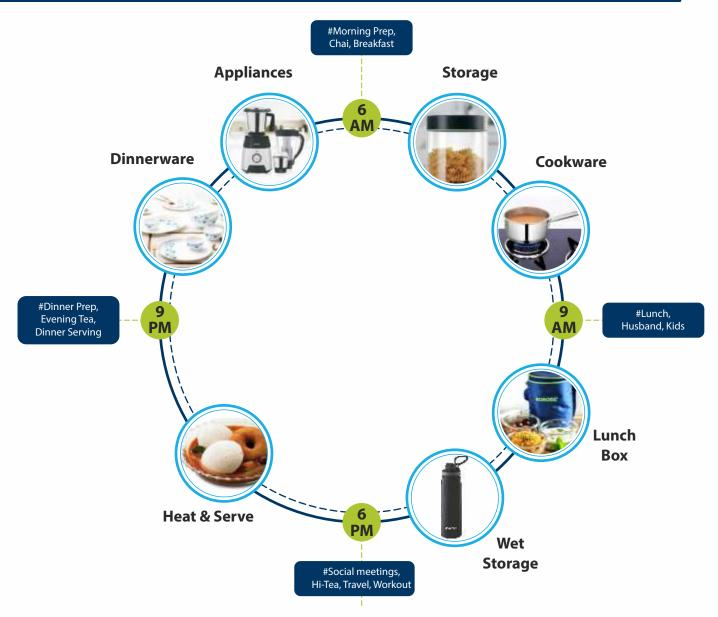


Ally Of Progressive Homemaker



Borosil Consumer Profile:

- Progressive Homemaker
- SEC A1-A2
- · Urban Metro, Mini Metros, A & B Cities
- Age Group: 25-45



Some Key Large Format Store - Trade Partners

























Some Key Institutional Customers





























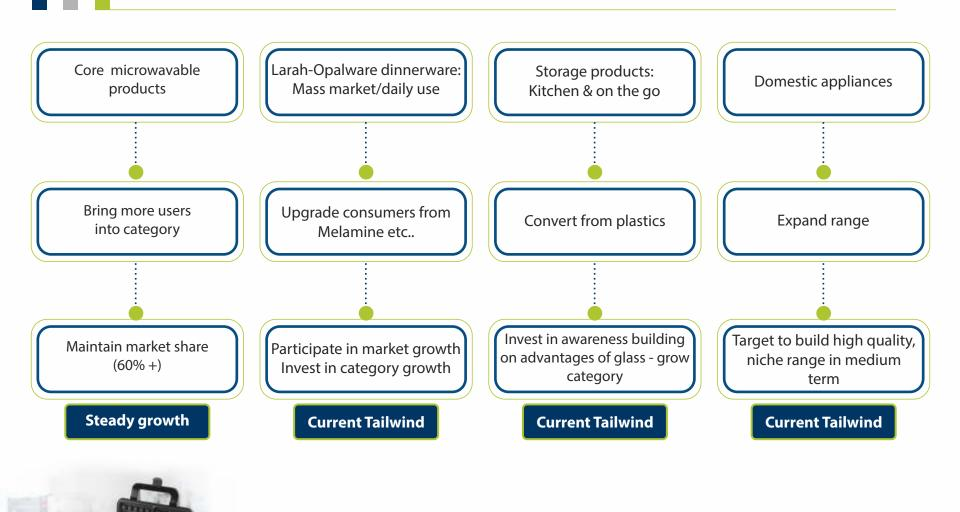








Consumer Products Portfolio - Growth Pillars



Larah Opalware - Category Gaining Salience

#2 player in approx. INR 900 cr category

- Gained share

Focus on market expansion

- Healthier, economic and aesthetic alternative to melamine or steel
- Microwavable, light, break-resistant, non-porous, stain proof, bone ash free

Adoption being led by

- Urbanization and nuclearization of families
- Increase in entertaining guests at home

Capacity expansion

- Enhance furnace capacity to 84 TPD
- Increase pressware and spinning ware capacity
- Target Implementation by Q3 FY23







BOROSIL®

Storage Range - Thoughtful Products Creating A New Pillar of Growth



Indian kitchen storage dominated by plastic and steel

- Very low penetration of glass storage

Awareness of glass as a superior option on the rise

- No health hazard as in some type of plastic
- Transparent as against opaque steel & plastic getting stained and translucent over time
- Looks as good as new for extended period of time
- Good design ensures stack-ability & space optimization

High grade steel design for on-the-go products like flasks & hot food cases an opportunity

Domestic Appliances - New Engine of Growth



- Large market with growth accelerated post Covid

- Opportunity to create a high quality mass premium range leveraging the Borosil brand

- Commenced without investments in manufacturing assets

- Expanding range of product offerings

- Increase Made in India portfolio and reduce dependence of China supply chain

Consumer Products - Medium-Term Thrust Areas



Achieve revenue CAGR of more than 20%

- Increase penetration of glass storage and Opalware
- Introduce high-quality & innovative To-Go storage products
- Gain share in premium niche domestic appliances
- Accelerate growth in E-commerce



Become brand of consumer choice

- Maintain investments in brand building
- Introduce new and improved range of products
- Benchmark online consumer experience with best-in-class



Improve EBITDA margins

- Improve logistics cost
- Rationalise packaging costs
- Control fixed overheads



Optimise capital employed

- Better estimation of channel inventories
- Increase share of domestic sourcing
- Digital Transformation Initiatives













Laboratory Glassware

- Volumetric flasks
- Burettes
- Pipettes
- Liquid handling systems



Lab Instrumentation

- Magnetic Stirrer
- Block Digester
- Multi-Tube Vortexer



Pharma **Packaging**

- Glass Vials
- Glass Ampoules



Market Opportunity - Scientific Products

	Lab Glassware India	Lab Glassware Exports	Lab Instrumentation	Pharma Packaging (Vials & Ampoules)
Market size (INR Cr.)	250	4000	570	1175
Estimated market growth	~8-10%	~2-3%	~8-10%	~10-12%
Customers	Pharma R&D & QC, Government Labs, Food and Soil testing, Educational institutes	Pharma R&D, QC	Pharma R&D & QC, Government Labs, Food and Soil testing, Educational institutes	Pharma companies
Brand	Borosil	Borosil	LabQuest by Borosil	Klasspack

Note: Market size, growth & share are internal estimates









Scientific Products Division Growth Theme



Made in India

- Build manufacturing capacity for raw material - tubing production



New product development



Substantially enhance capacity for ampoules and vials production











RANBAXY



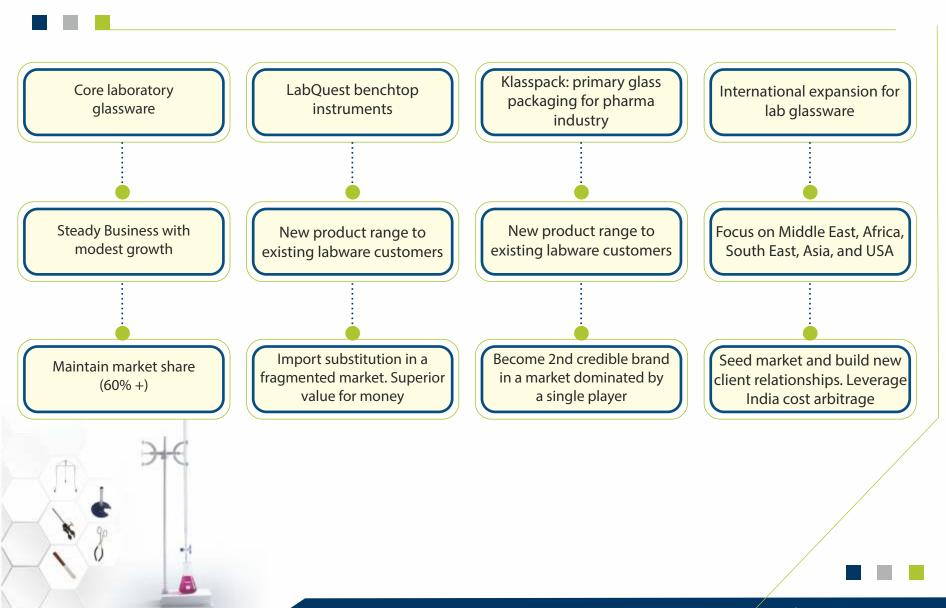








Scientific Products Portfolio - Growth Pillars



Scientific Products: Medium-Term Thrust Areas



Achieve revenue CAGR of ~15%

- Maintain dominant share in pharma lab glassware
- Build export market in Lab Glassware & pharma packaging
- Drive import substitution in Lab Instrumentation increase product range
- Add new customers & products in vials & ampoules



Maintain EBITDA margins

- Manage changing portfolio composition



Cash Flow Efficiency

- Manage receivables
- Manage inventories with scale



Scientific Products - Laboratory Glassware



Meeting wide product range need of customer

- Single supplier convenient for laboratory for multiple critical yet low priced SKUs
- Not easily replicable by competition
- Reliable supplier for right quality at competitive cost
- -Expansion into customized lab glassware, bottles & analytical vials



Quick on-time delivery of SKU range

- Investment in inventory, 5 warehouses & pan-India network of 150 dealers
- Well managed inventory more than offsets loss of sale
- Unmatched Service 96% same-day delivery



Products meet international quality benchmarks

- Introducing new products to service emerging needs of quality and testing laboratories



Strong Customer Relationships

- Low propensity of customer to switch
- Business Partner through knowledge sharing and customization for specialized products



Scientific Products - Lab Instrumentation



Portfolio of Lab Essentials, Nutrition & Environment, Life Sciences, analytical Chemistry



Leverage existing reach among pharma customers with new products in their existing workflow



Build technological advantage through Borosil Technologies with focus on Nutrition, Environment & Process Sciences



Grow distribution network



Enhance After Sales Service capabilities





Klasspack: Primary Packaging for Pharma



Our understanding of ESG

ESG for us is about how we create profits. It is outcome driven and not just good intentions.



Borosil Limited is on a transformational journey to address key ESG opportunities and create long term value for our customers.

Our strategic ESG priorities

- Aim to achieve Carbon neutral operations

- Explore waste management opportunities



Green planet

- Achieve a zero-accident workplace

- Create a positive water balance

- Transition to low carbon energy

- Become an equal opportunity employer
- Integrate suppliers as business partners
- Building resilient communities
- **Empowering customers**



Social equity

- Focusing on **highest ethical standards**
- Creating a risk management framework
- Creating a strong IT infrastructure



Robust governance

Our actions in FY23

- Plans to undertake **GHG monitoring and** inventorization to track emissions
- Using recyclable corrugated packaging and limit use of thermocol packaging
- Exploring **on-site solar capabilities** and renewable energy procurement
- Achieved zero fatality year on year
- Launch an equal opportunity policy by FY2023
- Company wide strategic supply chain management program to be launched
- Multiple community development programs launched on need basis
- Highly **customer focused** operations with special grievance redressal department for customers
- A group wide code of conduct applicable to all employees and leadership. Plans in place to launch mandatory training
- ESG risks are incorporated in the risk management framework
- A group-wide program on evaluation of IT risks

BL aims to disclose quantifiable targets in short to medium term and transparently report performance against the targets.



Pradeep Kumar Kheruka Chairman



Shreevar Kheruka Vice Chairman & M.D & CEO



Rajesh Kumar Chaudhary **Whole Time Director**



Anupa Rajeev Sahney **Independent Director**



Kewal Kundanlal Handa **Independent Director**



Kanwar Bir Singh Anand **Independent Director**

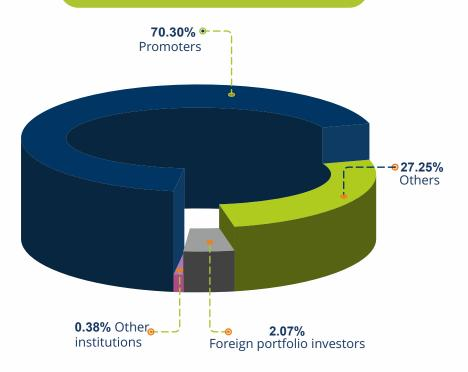


Naveen Kumar Kshatriya **Independent Director**



No.of Shares issued of Re. 1 each: 11,43,79,297

Share holding pattern









Company's Address

Borosil Limited 1101, Crescenzo, G - Block, Opposite MCA Club, Bandra Kurla Complex, Bandra (East), Mumbai - 400 051, India.



Company's Website www.borosil.com www.myborosil.com



Investor Relations

Anand Sultania, Chief Financial Officer (anand.sultania@borosil.com)

BOROSIL®

Thank You

